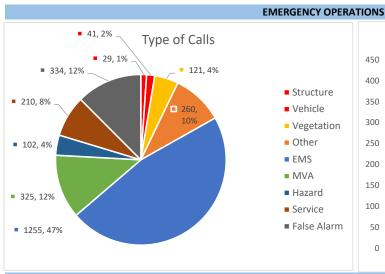
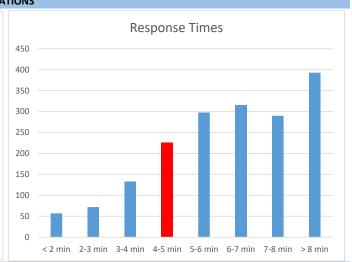
ANTERIAL POPULATION OF THE PROPERTY OF THE PRO

WATERLOO MORADA FIRE DISTRICT ACTIVITY REPORT ANNUAL ACTIVITY REPORT





Incidents		Annual	
	Total Calls :	2677	
I	Emergency Response - Code 3 Calls Only		
Station	Incidents	Avg Resp Time	Total Inc
1	1028	6:32	38%
2	757	6:06	28%
Non-E	mergency	Annual	
Amount of Responses		293	

F	Prevention	Annual	
Busin	ess Inspections	133	
Fire	Permits Issued	263	
Pub	lic Education	9	
	Children	216	
	Adults	390	

Annual

\$ 3,167,000

Response by Shift		
Α	905	
В	892	
С	880	

Training
Annual 5624 hrs

-					Contents	\$ 101,75	0	
	Response b	y Unit						
E15-1	E15-2	E15-3	BR15-1	WT15-1	BC15	4122	CH15-1	Total
1429	1356	40	49	50	435	115	10	3484

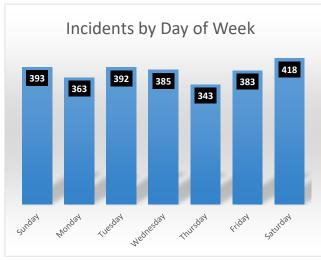
Dollar Loss

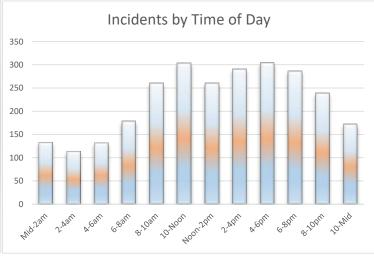
Property

Stacked Calls	Annual	
Incidents	691	
Percentage	25%	

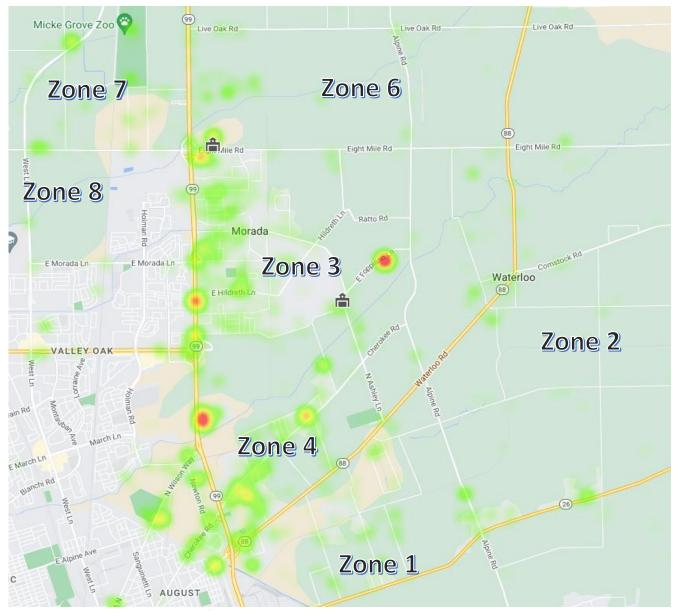
Aid Given/Received	This Month	
Given	472	
Received	163	

Homeles	s Related
Annual	323
%	12









Incident Density Map

Zone 1	287
Zone 2	155
Zone 3	578
Zone 4	716
Zone 6	254
Zone 7	252
Zone 8	8