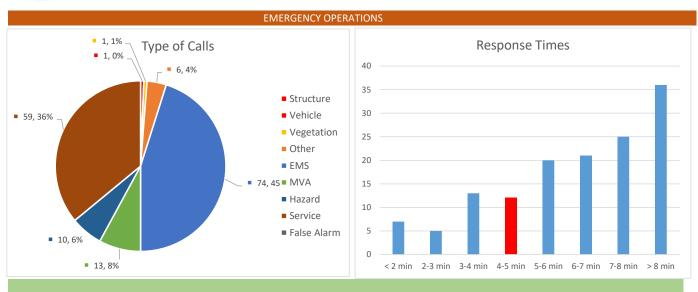
WATERLOO MORADA FIRE DISTRICT MONTHLY ACTIVITY REPORT

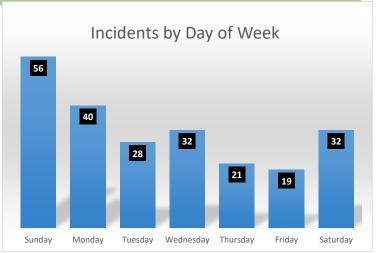




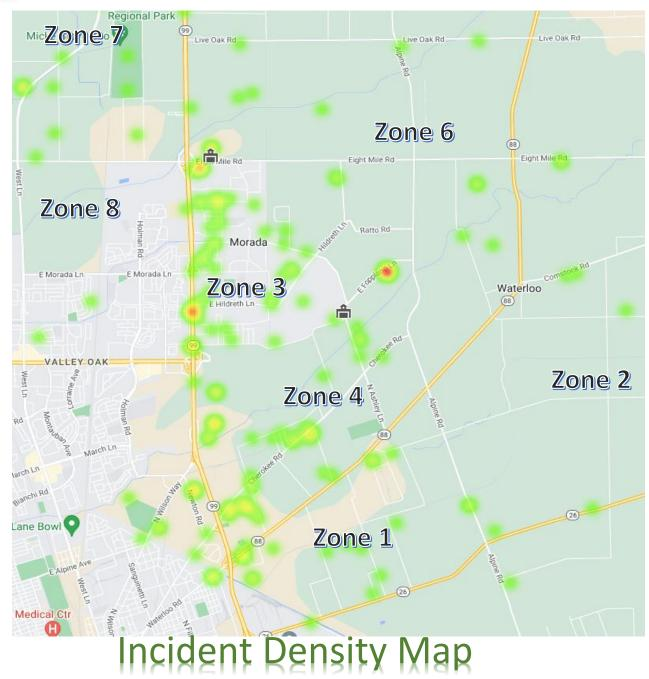
Incidents		Month	YTD	Prevention			Month		YTD	Training		
		228	228	Busine	ess Inspections		0		0	Mon	th	411
Emergency Response - Lights and Siren Incidents				Fire Permits Issued			0		0	YTD		411
Station	Incidents	Avg Resp Time	Total Inc	Public Education			0		0			
1	88	5:59	39%	_	Children				0			
2	71	6:23	31%		Adults		0		0	Response by		
										Shift		ft
Non-Emergency		This Month	YTD	[Dollar Loss		Monthly		YTD	А		97
Amount of Responses		31	31	Property		\$	5,250	\$	5,250	В		65
				Contents		\$	500	\$	500	C		66
Response by Unit												
E15-1	E15-2	E15-3	BR15-1	WT15-1	BC15		CH15		4122		Total	
124	123	8	5	4	39		0				303	

Stacked Calls	This Month	YTD	Aid Given/Received	This Month	YTD	Homeless Related		
Incidents	49	49	Given	26	26	Month	21	
Percentage	21%	21%	Received	14	14	YTD	21	
							9%	









Zone 1 24 Zone 2 18 Zone 3 37 Zone 4 65 Zone 6 28 Zone 7 26 Zone 8 2