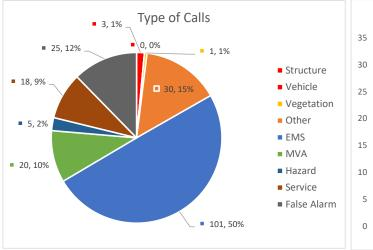
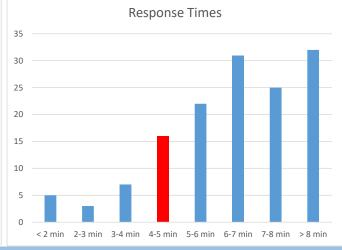


## WATERLOO MORADA FIRE DISTRICT MONTHLY ACTIVITY REPORT

## **EMERGENCY OPERATIONS**

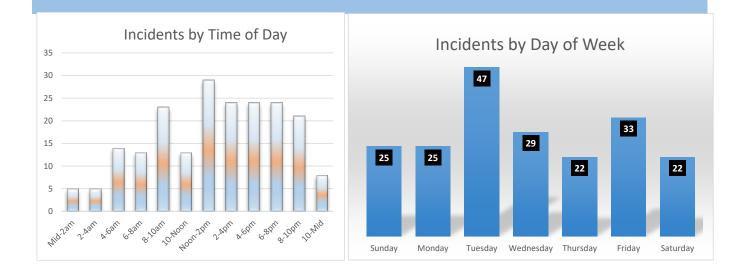




Inc	idents	Month	YTD	Prevention		Month	YTD	Т	Training	
	Total Calls	203	203	Busin	Business Inspections		12	Mont	h 922	
Station	Incidents	% Per Station		Fire Permits Issued		25	25	YTD	922	
1	127	62.6%		Put	Public Education		1			
2	76	37.4%		Children			40			
Emergency Response - Code 3 Calls Only			Adults 20		Response by					
Station	Incidents	Avg Resp Time	Total Inc						Shift	
1	95	6:51	47%	1	Dollar Loss	Monthly	YTD	Α	64	
2	46	5:47	23%		Property	\$0.00	\$-	В	67	
					Contents	\$0.00	\$-	С	72	
	Response by Unit									
E1E 1	E1E 2	E1E 2	DD15 1	W/T15 1	BC15		/122		Total	

E15-1	E15-2	E15-3	BR15-1	WT15-1	BC15	CH15	4122	Total
122	93	1	0	2	33	0	10	261

Stacked Calls	This Month	YTD	Aid Given/Received	This Month	YTD	_	meless elated
Incidents	33	33	Given	24	24	Month	23
Percentage	16%	16%	Received	4	4	YTD	23
							11%

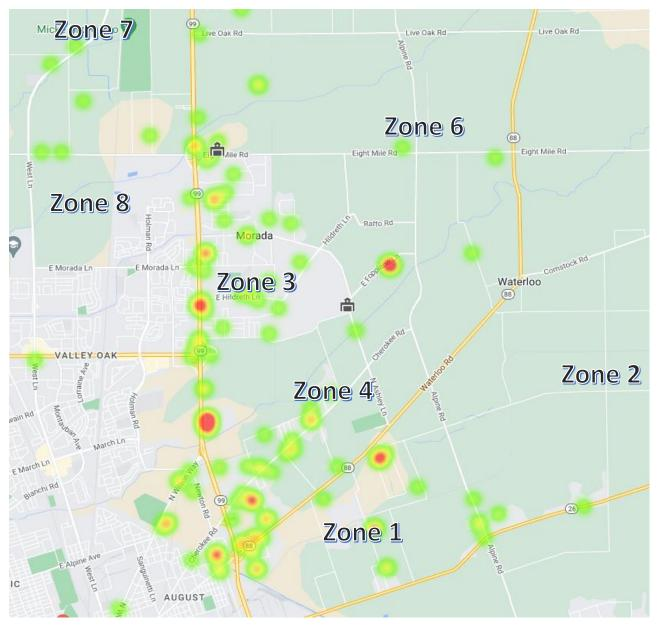


Our Community... Our Priority



## WATERLOO MORADA FIRE DISTRICT MONTHLY ACTIVITY REPORT

January 2024



## Incident Density Map

Zone 1	32		
Zone 2	6		
Zone 3	52		
Zone 4	60		
Zone 6	15		
Zone 7	13		
Zone 8	0		