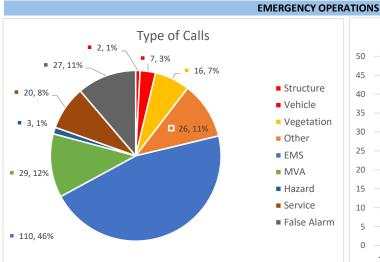
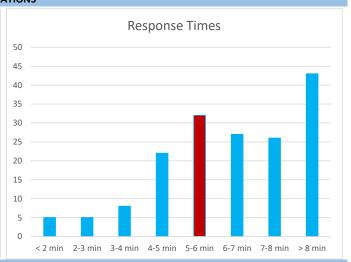
WATERLOO MORADA FIRE DISTRICT MONTHLY ACTIVITY REPORT







Incidents		Month	YTD
	Total Calls:	240	1950
E	mergency Res	ponse - Code 3 Calls	Only
Station	Incidents	Avg Resp Time	Total Inc
1	86	6:24	36%
2	83	6:34	35%
	Both Sta Avg:	6:29	
Non-Eı	mergency	This Month	YTD
Amount o	of Responses	30	213

F	Prevention	Month	YTD
Business Inspections		19	104
Fire	Permits Issued	32	203
Pub	lic Education	1	9
	Children	200	216
	Adults	50	390

Monthly

YTD

16

Response by Shift				
Α	83			
В	79			
С	78			

Training

173

4981

Month

YTD

305

			(Contents	\$ 28,650	\$ 81,250		
Response k	y Unit							
	E15-3	BR15-1	WT15-1	BC15	CH15-1	S 4122	_	Total

0

Dollar Loss

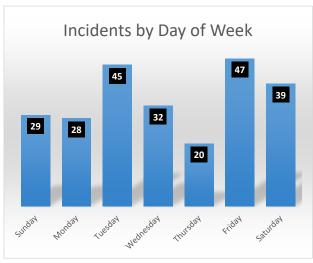
41

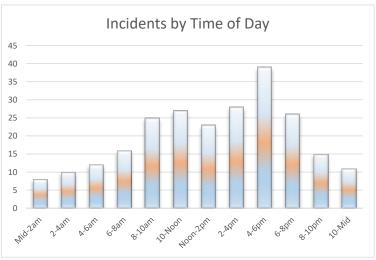
Stacked Calls	This Month	YTD
Incidents	53	446
Percentage	22%	23%

0

Aid Given/Received	This Month	YTD
Given	39	294
Received	26	134

Homeless		
Related		
Month	21	
YTD	232	
	12%	

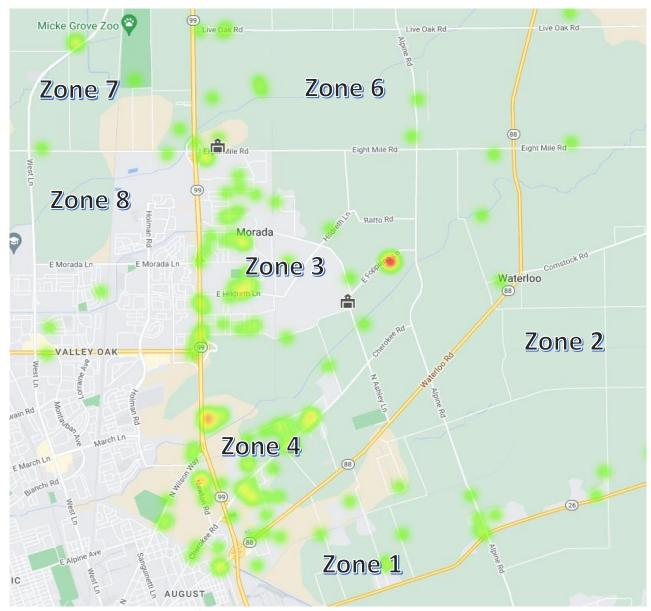




126

119





Incident Density Map

Zone 1	31
Zone 2	9
Zone 3	56
Zone 4	64
Zone 6	17
Zone 7	27
Zone 8	0